

# **Razor Pro Rack Mount Kit**



### **Overview**

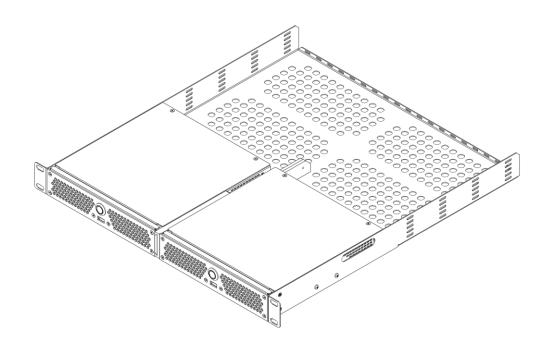
The Razor Pro Rackmount Kit allows the mounting of two DVS Razor Pro's side by side in a 1U Rack space. The rear shelf gives enough space to mount the external power supplies and enables cable management and strain relief.

#### **Kit Contents**

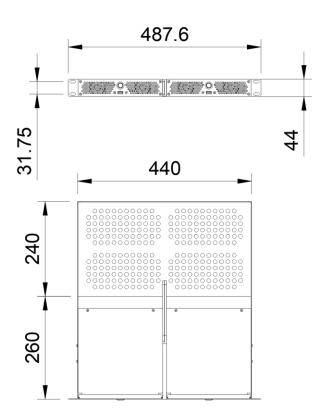
- 1x Rack shelf
- 1x Male dovetail mount
- 1x Female dovetail mount
- 8 x M3 x 8mm countersunk screw
- 11 x M3 x 6mm countersunk screw



## **Dimensions**





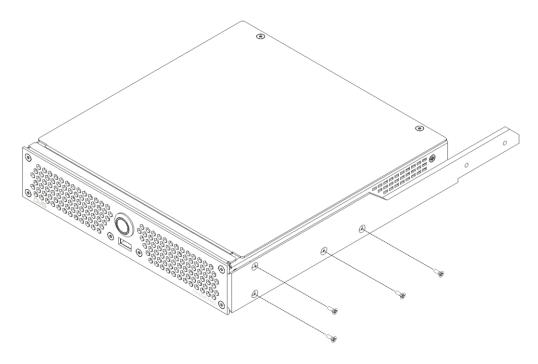




## **Assembly Instructions**

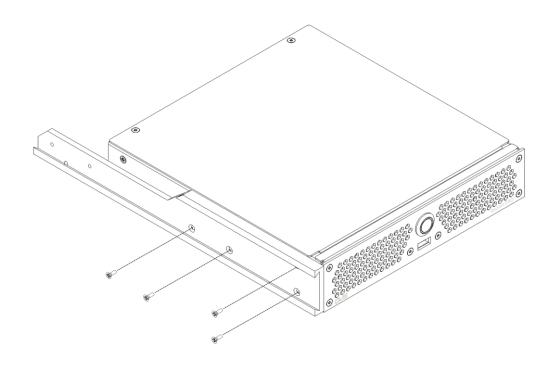
#### Step 1

Fit the male dovetail mount using  $4 \times 8 \text{mm}$  countersunk screws to the right side of one unit.



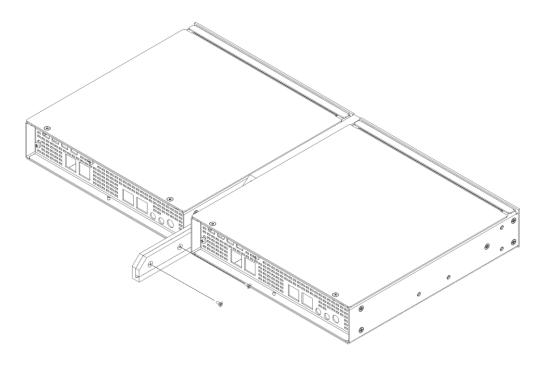
Step 2

Fit the female dovetail mount using 4 x 8mm countersunk screws to the left side of the second unit.





**Step 3** Slid the two units together and secure them at the rear using  $2 \times 6 \text{mm}$  countersunk screws.



## Step 4

Place the two units into the rack shelf and fix in place using  $4 \times 6$ mm countersunk screws either side and  $1 \times 6$ mm countersunk screw underneath into the centre assembly.

